Trade in services by GATS mode of supply: The WTO TiSMoS dataset

ECLAC and UNSD Workshop in cooperation with WTO on Trade in Services 10th of December 2020

Steen Wettstein, Statistician, ERSD, WTO



Why TISMOS?

To create and maintain an experimental dataset on international trade in services by mode of supply:

- Based on reported data by national authorities to the extent possible
- Complemented with estimations, as close as possible to MSITS2010 recommendations

Possible applications:


- Orient trade negotiating strategies => commitments under most trade agreements specified according to the four modes of supply
- Monitoring: Better understand world trade developments
- Respond to analytical questions => looking for economic mechanisms, estimating impacts (e.g. effects of RTAs, regulatory heterogeneity, etc.)
- Mode 1 as an upper-bound of mode 1 digitally-delivered trade

Measuring the international supply of services by GATS Modes

- Mode 1: Cross-border supply (e.g. online architectural plans from abroad)
- Mode 2: Consumption abroad (e.g. international tourists)
- Mode 3: Commercial presence (e.g. foreign bank)
- Mode 4: Movement of natural persons (e.g. international music band)

Simplified allocation suggested in MSITS2010

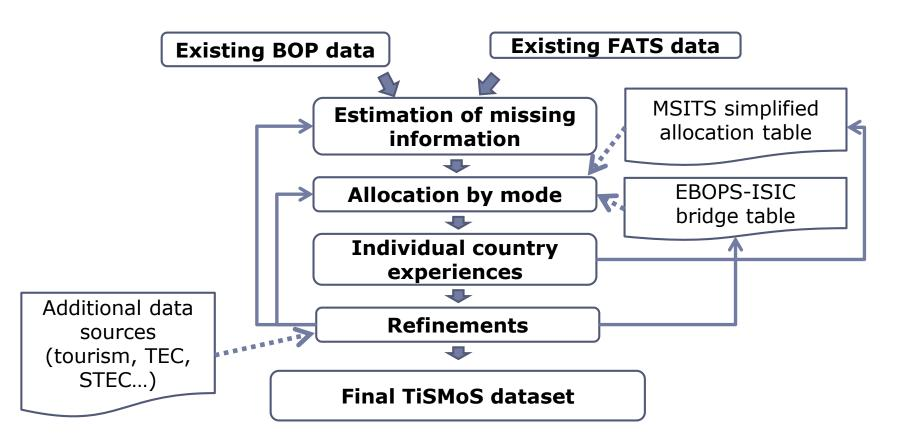
- Using Balance of Payments services statistics to estimate Mode 1,2 and 4
- Using Foreign Affiliate Statistics (FATS) to estimate Mode 3
- 3. Surveys
 - Determine mode 4
 - Percentage of mode 1
 - Percentage of modes 1, 2 and 4
 - Ask for figures







Building TISMOS: the approach





Allocation by mode (1)

Indicator code Item EBOPS 2010

M1 M2 M3 M4

01	Soxsw Services (including Distribution services)				
02		Commercial services			
03 SA		Manufacturing services on physical inputs owned by others		100	
04 SB		Maintenance and repair services not included elsewhere		90	10
05	SC	Transport			
06		Sea transport			
07		Passenger (Sea)	100		
08		Freight (Sea)	100		
09		Other (Sea)		100	
10	Air transport				
11		Passenger (Air)	100		
12		Freight (Air)	100		
13		Other (Air)		100	
14		Other transport			
15		Passenger (Other)	100		
16		Freight (Other)	100		
17		Other (Other)		100	
18		Postal and courier services	100		
19	¦	Travel			
	¦	Goods, alternative measurement		100	
	¦	Local transportation services, alternative measurement		100	
	¦	Accommodation services, alternative measurement		100	
	¦	Food-serving services, alternative measurement		100	
	¦	Other services, alternative measurement		100	
20	¦	Business travel		100	
21		¦ °SDB Personal travel		100	
22		¦SDB1 Health-related travel		100	
23		Education-related travel		100	
24		Other personal travel		100	

Allocation by mode (2)



Indicator code		Item EBOPS 2010			МЗ	M4
25 ¦	¦SE	Construction				
26 ¦		Construction abroad			50	50
	¦ °SE2	Construction in the reporting economy			50	50
28 ¦	¦SF	Insurance and pension services				
	¦SG	Financial services				
	¦SH	Charges for the use of intellectual property n.i.e.	100			
	¦SI	Telecommunications, computer, and information services	100			
32 ¦		Telecommunications services				
		Computer services	75 100			25
34 ¦	°SI3	Information services				
35 ¦	¦SJ	Other business services				
36 ¦		Research and development services	75			25
37 ¦		Professional and management consulting services				
38 ¦		Legal, accounting, management, consulting and public relations	/5			25
39 ¦		Advertising, market research, public opinion polling	75			25
40 ¦		Technical, trade-related, and other business services				
41 ¦ 42 ¦		Architectural, engineering, scientific and other technical				
42 ¦		Architectural services	75			25
43 ¦	; ; ;SJ312	Engineering services	75 75			25
44 ¦		Scientific and other technical services				25
45 ¦	¦	Waste treatment and de-pollution, agricultural & mining		50		50
46 ¦		Operating leasing services	100			
47 ¦	¦	Trade-related services				
48 ¦	¦ °SJ35	Other business services n.i.e.				25
	°SK	Personal, cultural, and recreational services	70			
50 ¦				10		20
51 ¦		Other personal, cultural, and recreational services				
52 ¦		Health services	75 75			25
53 ¦		Education services				25
54 ¦	¦SK23	Heritage and recreational services				25
55 ¦	°SK24	Other personal services	75			25
57 °SW		Distribution services	100			

Include "all services" as covered by GATS in BOP



Disentangling the goods from travel item

- Alternative breakdown (SD1) for 15 economies
- Estimation using Internal Tourism Consumption data (OECD)
- Results: Total commercial services is reduced by around 6.5%

Construction item is adjusted

- Identification of the part of goods is not possible
- Only cross-border transactions are kept total construction recalculated
- **Results:** This correction reduces total construction by around 25%

Distribution services (separately estimated and added in)

- Trade-related services (SJ34)
- Separately estimated and added in
- Estimated using OECD Trade by Enterprise characteristics (TEC)
- Estimated using Eurostat Structural Business Statistics (SBS)
- Distribution services added to total commercial services & allocated to M1
- ▶ **Results:** This correction increases M1 by 25% in value terms



Include "all services" as covered by GATS in FATS



GATS refers to all foreign-controlled enterprises

▶ FATS does not include minority-owned affiliates (ownership 10-50%)

Product Vs activities

- FATS classifies companies by primary activity and not by product
- Solution: national data compilation (TiSMoS: bridge table)

Goods Vs. Services

- The output, which contain only the trade margin realized on goods purchased for resale, is used for two services activities
- Solution: output variable for:
 - □ Financial and insurance activities
 - □ Wholesale and retail trade; repair of motor vehicl. and motorcycl.

Double-counting of trade flows

- There exists the possibility of double counting because some affiliates' exports may be captures by international trade in BOP
- **Solution**: Exclude exports from total output/sales
 - □ National level + OECD FATS + Services Trade by Enterprise Characteristics



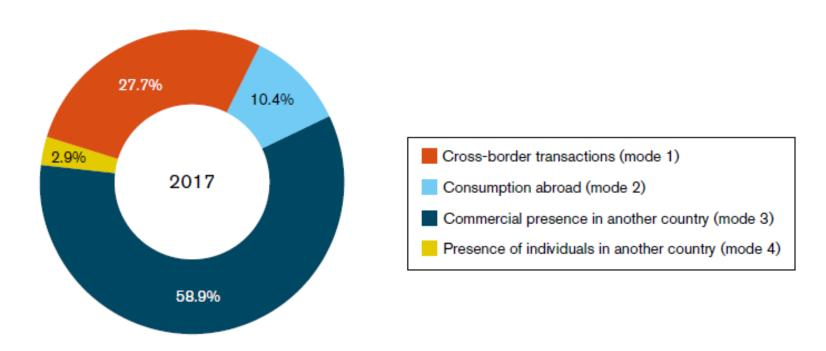


Bridge table – transformed EBOPS

Ebops-		ISIC	
like code	Description	CODE	Isic description
SA	Manufacturing services on physical inputs owned by others		
SB	Maintenance and repair services not included elsewhere		
SC	Transport	Н	Transport and Storage
SDB1SK21	Health services	Q	Human health and social work activities
SDB2SK22	Education services	Р	Education
SDASDB3	Tourism and business travel	I	Accommodation and food service activities
SE	Construction	F	Construction
SFSG	Insurance and financial services	K	Financial and insurance activities
SH	Charges for the use of intellectual property n.i.e.		
SISK1	Telecommunications, computer, information and audiovisual services	J	Information and Communication
SJXSJ34	Other business services (excluding trade-related)	L+M+N	Real estate, Professional, scientific and technical activities, Administrative and support service activities.
SK23	Heritage and recreational services	R	Arts, entertainment and recreation
SK24	Other personal services	S	Other service activities
SWSJ34	Trade-related services (Distribution)	G	Wholesale and retail trade; repair of motor vehicl. and motorcycl.

World trade in commercial services by modes of supply, 2017





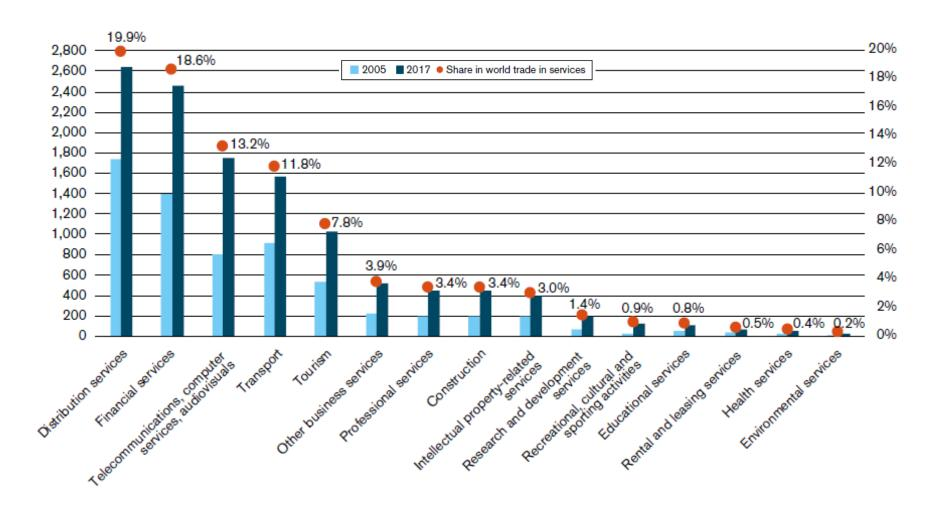
Source: WTO estimates (2019).

Note: World trade is calculated as the average of world exports and world imports.



World trade in commercial services by sector, 2005 and 2017





3

TISMOS data set

Imports and exports for 200+ reporter countries, with partner world, 2005 to 2017, by mode

Where to find TISMOS

https://www.wto.org/english/res_e/statis_e/trade_datasets_e.htm

- Data files, containing the reported and estimated trade values, for imports and exports according to the four modes of supply.
- A codes file, which explains the codes used in the data file for the different variables.
- The methodological paper, which describes how TISMOS was built.
- Addendum: a worldwide FATS output dataset, covering 200 economies, 13 service sectors and the period 2005-2017.

Road ahead...

- Update of the data set scheduled in 2021
- ▶ Publication of the WTO-OECD balanced trade in services (Batis) data set
- "Bilateralise" TISMOS

