

FIJI'S EXPERIENCE-IMPLEMENTATION OF THE SDGS

Learning Conference – Implementing the 2030 Agenda in the Caribbean Region

Port of Spain, Trinidad and Tobago

15 – 16 May, 2019

OVERVIEW

- 1. Fiji at a glance
- 2. NDP Journey
- 3. NDP Costing & Financing
- 4. SDG Update
- 5. Monitoring and Evaluation System
- 6. Emerging Issues

FIJI AT A GLANCE

- Fiji is an island nation in the South Pacific Ocean
- Archipelago of more than 330 islands 110 are permanently inhabited
- Total land area is about 18,300 square kilometres (7,100 sq mi)
- Total population is close to 900,000
- Capital is Suva while the international airport is Nadi
- Broad based Economy Tourism, Primary Industry (agriculture, fisheries and forestry) and medium scale manufacturing;
- GDP of USD\$5 billion and GDP per Capita of USD\$5,000











Fiji Made Brands










Fiji Made Brands

NATIONAL DEVELOPMENT PLAN – 20 YR JOURNEY TO 2036

- 20-Year and 5-Year Development Plan Outcome of two nationwide consultation process in 2015 & 2016
- Detailed action agenda with specific targets and policies that are aligned to the vision of 'Transforming Fiji towards an even more progressive, vibrant & inclusive society';
- The SDG priorities and Paris Agreement goals are embedded into the NDP;
- Each Government Ministry/Agency is aligned to the NDP through their own costed operational annual plans basis of annual funding from the National Budget;



NDP COSTING & FINANCING

- The implementation is expected to inject approximately \$50 billion of Government investment;
- Financing will be pursued through the following sources:
- i. Domestic revenue tax and non tax;
- ii. International Financial Resources including multilateral partners;
- iii. Private sector partnerships;
- iv. Climate finance;
- v. SOE and Municipal Councils;

	2045	2021	2026	2021	2004
Inclusive Socia-economic Development				1000	1.000
Access to clean and talt water in adequate quantities 7% of	28	- 90	195	200	100
population: SDG 6.1					
Access to draw and ash water to adequate quantities, renal Plant	24	- 45	- 10	500	100
population (SDG 6.1)					
preparation (spension) Access in churn and safe water in adequare quantities, orban (% of	- 10	100	100	300 /	100
	-	100	100	100	1.00
population; (SDG 6.1)	-			-	-
Access to central severage system. Pi of populationi (SDG 6.2)	25	-	- 50	60	
Access to central severage system, orban (% of population) (SDG 6.2)	35	40	50	50	70
Access to central sessings spines, rand (% of population) (SDG 6.2).	0	40			
Acres to shotricity (% of population; (SDG-1.1)	90	190	1045	300	100
Potomonge of prepulation with primary reliance on wood facts for cooking %c	38		2.6	- 11	
	1.000	1.85		4.75	
Easings intensity (commercian of imported fast per unit of GDP in	2.89	1.00		2.75	
NU/TID (SDG 7.5)	and a second him	2.77		1 and 1	
Every intensity power consumption per unit of GDP in XW6/PJD1 SDG 1.31	0.219	0.313		0.508	
(ADA 7.2) Resentable energy date in electricity generation (%) (SDG 1.2)	42		90	-	100
	0	18		25	. 100
Browshie energy dust in total energy consumption (%) (SDG 1.2)	41	30	THEF	THD	TRD
Increase hower concerding (% of usual households); (NDG 11.1)	12		TRD	THD	TRD
Rood assessed demonstically compared to total food analable (%)	80	42	100		100
Net environment rate for early childhood relacation (%) (SDO 4.2)	90	100		380	
Net stavilment rate for primary education (%) (SDG 4.1)			100	-100	100
Net matilitiest rant for secondary education (%) (SDG 4.1)	82	- 16	-90	- 90	90
Perhand mortality rain per 1,000 total births (SDG 3.2)	12.7	= 1001	918	+0	- 18
Islast mentality tate pre 1,000 lise hittla (NDG 3.2)	13.0	< 8	-18	<7	- 16
Under 3 mortaley care per 1,000 line births (SDG 1.2)	38	< 12	<10	-08	. 48
Average Life Expectancy at Birth (Yeart) Male	67.1	48.1	68,9	499.7	30,5
Average Life Experimency at Work (Yours) Frenale	11.0	13.0	21.8	74.8	36.0
Pressurer montality due to NCDs (4 age 30 years) (%) (SDG 3.4)	68.2	49.7	34.9	29	<29
Destors per 1,000 population	0.7	1.5	1		1.1
Incidence of Powerty, National (%) (SDG 1.2).	28.4*	25	. 20	14	10
Invidence of Powerty, Roral (%) (SDG 1.2).	36.3	30	- 92	18	10
Incidence of Presents, Urban (%) (SDG 1.2)	29.8	13	15	10	. 3
Gisi Coefficiesi (0 - 1) (SDG 1.2)	0.32			0.15	
Transformational Strategic Thrusts					
Container port staffic (connect)	1,755,878*	1,865,8561	THD	TRD	TED
Average GDP growth rate in period (%)	3.6	4.5	4.5	8-5	4.5
Income per capita (8) (5DG 8.1)	10,612		21,295		42,00
Insentation (% of GDP) (SDG 17.8	23	25	15	23	13
Private Sector Decements (% of GDP; (SDG 17.3)	29.9	- 111	-248	215	>11
Public Duty (Not GDP)	48.7	41.7	45	40	33
Usenployment Rate (%) (MDG-8.3)	6.2	4	. 4	. 4	4
Merchandor insite (% of GDP)	68.1	10.4	TED	TED	TRO
Tourism samings 7s of GDP (SDG 8.9)	17	29	TED	THD	TED
Increase in mired and wireless network coverage in Fig (hi) SDG haj	85	100	100	300	100
Kaviraament					
Reduction in Greenlesser gas emissions from 2013 baseline NDC				30	TRD
sarget (%sf (SDG 13.2)					
Readeds MPAs surgroup 30% of Figh musice areas (%) (SDG 14.2)	1.8	30.1			
Breat area under long term conservation (%: (SDG 13.1)	1	5.2			1.04

GEF Gran Davenii, Penhais MJ (H): Magajuale per [[1]: [Mir1][3]: Kliman Inac per [[3]: [Mir Maxim Franced Area, M2h, Yuax Germani alta Dimany, NGC Tasimaly Devented Convertation in geneticare parentinism, USA Instalatifi Development Gala; [[B): 10 in internitian]

1 Fig. Burras of Natistics, #104, Minachold Linning Energies Energy This includes formers owned

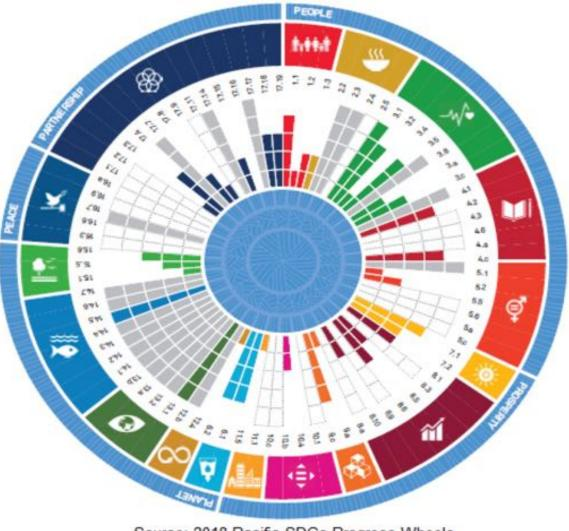
 Chief, 2014. Performance with August philosophic Science MILUS 2011 without and

Source MSEQ. Reard-on extension arrange income from 2000-2008. For the 2010 reduction in carbon remaining by 2000, a 201 reduction will be achieved through largelymoustation of the OCF for Fig.

resources with a further \$75 reduction, conditional on records?

SDG UPDATE

- Fiji will present its VNRs to HLPF in 2019;
- Relevant consultations have been undertaken with line Ministries & coordinated by SDG Taskforce;
- Engagement of a Data Consultant to support Government Officials;
- SDG Self Assessment was also submitted to Fijian Parliament in 2017 that identified gaps & improvements (localising SDGs & need for a monitoring mechanism);
- Regional partnership through the Pacific Forum Secretariat re sharing of best practices – Peer Review & Pacific Roadmap for Sustainable Development;




Source: 2018 Pacific SDGs Progress Wheels

MONITORING AND EVALUATION SYSTEM

- Institutional framework for monitoring and evaluation where key stakeholders (Govt & Institutions) and their responsibilities are identified:
- i. Parliament;
- ii. Fiji Bureau of Statistics;
- iii. Office of the Auditor General;
- iv. Ministry of Economy (Budget & SDG oversight)
- M&E Template for monitoring of outputs for Government agencies under the 5 Yr Development Plan & National Budget;
- NDP has 41 key national development targets;

COMPONENT	ACTIVITY FOR MEE	ACTIVITY FOR MEE MEE INSTITUTIONS AND LEAD AGENCIES			
Accountability Framework	Compliance with Systems and Processes	Parliament of Fiji - Public Accounts Committee	Performance monitoring including compliance with systems and processes for effective management		
		Office of the Auditor-General	of public resources		
		Ministry of Civil Service			
Civil Service Performance Management		Ministry of Economy: Fiji Procurement Office; Internal Audit and budget and Planning Division			
National Budget Implementation	Resource Requirements	Ministry of Economy; Line Ministries	Incorporate M&E assessments by institutions and lead agencies into planning and decision-making processes		
	Programme Performance		Assess contribution of programmes and projects to Sectoral Goals and National Development Targets		
		Macroeconomic Policy and Technical Committees	Assess macroeconomic performance		
		National Environment Council ⁴²	Assess the State of the Environment and National Resource Inventory		
Official Statistics		Fiji Bureau of Statistics Line Ministries and Other Data Sources	Coordinate compilation, collation and release of official statistics		

Table 3: Annual Work Programme and Reporting Template



EMERGING ISSUES

- i. M&E framework still a relatively new version need awareness & buy in from all stakeholders involved in SDG & NDP implementation (Local & Provincial based agencies as well as the Non State Actors);
- ii. Confirmation of baseline for some indicators to ensure accuracy of 2018 figures;
- iii. Clarity on the scope of work for the SDG Taskforce schedule, TOR and reporting mechanism;
- iv. Integrated reporting for global & regional commitments regional initiative;
- v. Capacity & System gaps to implement the SDGs and NDP effectively;

Vinaka and God Bless